



Helping you get the most from Frontier's farm management platform

Welcome the second edition of MyFarm Tips & Tricks 2020.

In this edition:

- Working with Field Groups
- Editing recorded activities in Greenlight Grower Management

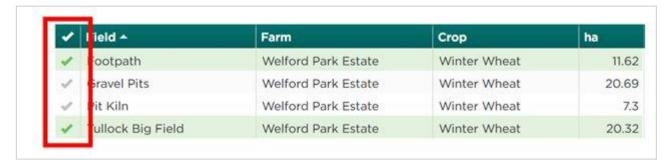
Access the Tips & Tricks library to view or download issues already published.

As the year starts to unfold, thoughts turn to the new season. This week's Tips & Tricks covers two practical areas within MySOYL which can be used for many reasons including nitrogen applications. Secondly, managing recorded activities in Greenlight Grower Management (GLGM); something which will certainly be happening across the country very soon.

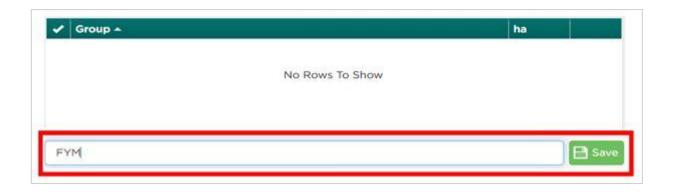
Working with Field Groups

We often group fields together beyond just the farm they are on or the crop they are in. It might be that a handful of the oilseed rape fields had muck pre-drilling and you want to keep track when it comes to applying bagged nitrogen in the spring. You can achieve this by creating a 'Field Group'.

Fields can be grouped together from the MySOYL home screen. Simply select your fields:

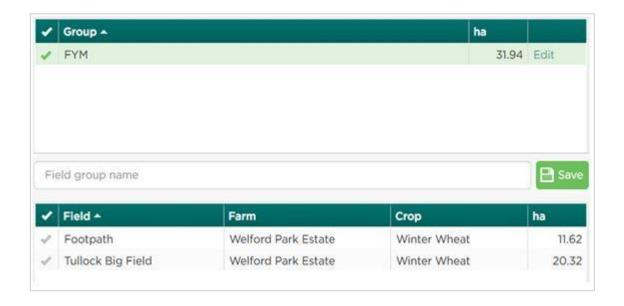


Enter a relevant group name and click 'Save':



It will then appear within the 'Group' box so you can use it every time you use MySOYL. If selected, it will filter the map to show the fields within your group.

You can add new fields, change the name or delete the group by selecting 'Edit':



This will show you the below options:



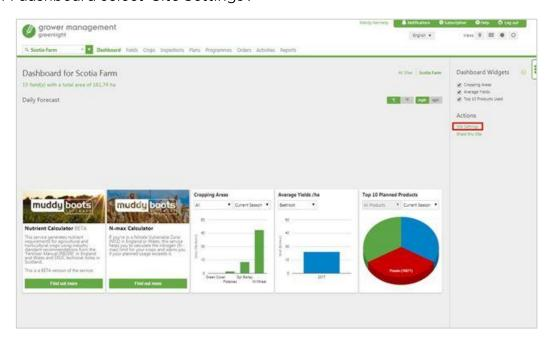
Log into your MySOYL account to try it for yourself.



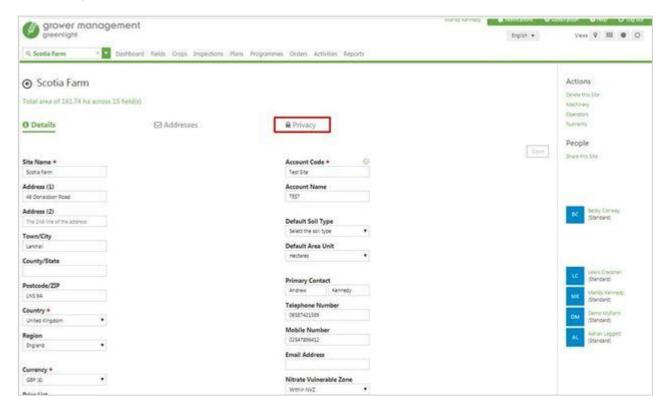
Editing recorded activities in Greenlight Grower Management

Once an activity has been confirmed in GLGM, sometimes there is a need to edit it. The permissions for who can edit an activity are held within GLGM by the person that confirmed the application. If required this can be amended, as shown below.

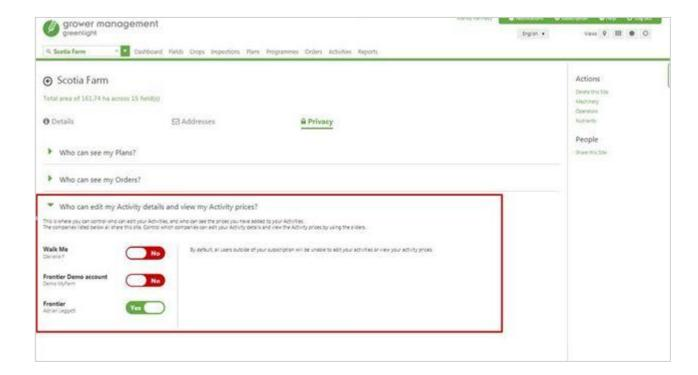
In the GLGM dashboard select 'Site Settings':



Select 'Privacy':



Expand the option 'Who can edit my Activity details and view my Activity prices?'. This is where the person applying the plans will need to switch permissions to 'Yes' for you:



Log into your MyFarm account to get started.

Log into MyFarm

Get in touch

For more information about any of the above features or if you would like to learn more about MyFarm, visit the MyFarm webpage or get in touch using the contact details below.

Call 03330 141141 | Email myfarm@frontierag.co.uk